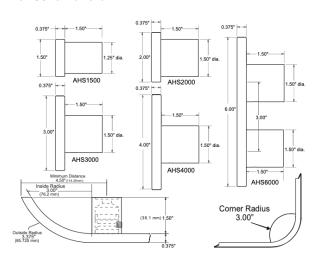
LIFT SOLUTIONS

000 000	0000 !!# !

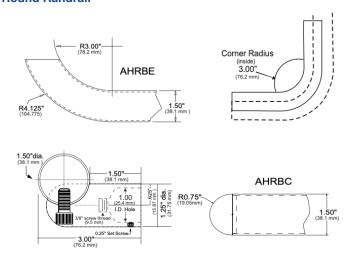
*Company:	*Job Name:			
Address:	*Location:	*Location State:		
	*Elevator #:	Building:		
*Contact Person:	ANSI Code Year A17.1-			
Phone:	*Email:			
Quote Needed By:	Estimated Ship Date:			
Original Manufacturer:				
CONTINUOUS (Round / FlatSolid / Oval)				
Profile Type Round 1.5" (38.10mm) Diameter AHR1500 2.0" (50.80mm) Diameter AHR2000 Oval 1.9" x 1.0" (48.26x25.40mm) AHO190VS Vertical - Stainless Brushed (#4)	FlatSolid 2.0" x .375" (5	38.10mm x 9.53mm) AHS1500 50.80mm x 9.53mm) AHS2000 76.20mm x 9.53mm) AHS3000 101.60mm x 9.53mm) AHS4000 152.40mm x 9.53mm) AHS6000		
Material/Finish Brushed (#4) Polished (#8) S4 Stainless Steel (304 alloy) B4 B8 Bronze (385 alloy)* Y4 Yellow Brass (260 alloy)* *Clear CerinoX is applied on all Bronze and Brass alloys Note: Not all design options may be available; please check our website or call for details	over Stainless brushed. StormTrooper Burnt Bronze Charcoal Bror	Onyx Black (gloss) CX1 StormTrooper White (gloss) CX2 Burnt Bronze (matte) CX3 Charcoal Bronze (matte) CX4 Bondi Golden (matte) CX5		
Side-wall Rail End Options Left Right Left Right Bent Ballnose (Round Rails Only)				
Spacer Mount Saddle Mount 1.25" (31.75mm) Dia. SM-R Available on Round Profile only Drop Mount Barrel 1.25" (31.75mm) Dia. DM Available on FlatSolid, Round or Oval Profile Spacer Installation In-Cab (removable) IR Exterior Mounting IX				
Specify Measurements BACK wall length (interior): Imperial				

CONTINUOUS RAIL ENGINEERING DATA (Flat Solid Bar AHCS Series Round AHCR Series)

Flat Solid Handrail

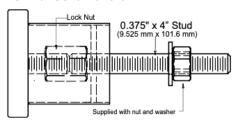


Round Handrail



EXTERIOR CAB INSTALLATION SPACER - Aluminum #4 Finish

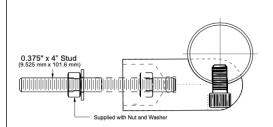
For Flat Solid Handrail



Pull-Out Values for 3/8" STUD

Handrail Thread-lock fastener engineered test data Pull-out values for removal of threaded fasteners from Lustre Products' handrails = 1509 lbs

For Flat Solid Handrail



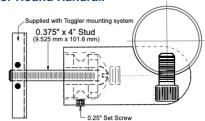
IN CAB (REMOVABLE) INSTALLATION SPACER - Aluminum #4 Finish

For Flat Solid Handrail

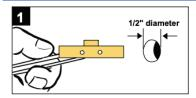
Drop Mount Installation Diagram

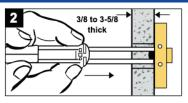
Drop Mount Drawings to come

For Round Handrail

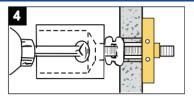


IN CAB REMOVABLE HANDRAIL SPACER INSTALLATION INSTRUCTIONS









PULL-OUT VALUES for 1/4" - 20 Bolt

265 lbs (120 kg) ultimate tensile load in 1/2" drywall 306 lbs (162 kg) ultimate tensile load in 5/8" drywall

925 lbs (420 kg) ultimate tensile load in concrete block 1,283 lbs (583 kg) ultimate tensile load in steel plate

Tests by independent test laboratory show ultimate load. Industry safety standards recommend 1/4 of the values for actual applications. Age and conditions of substrate will cause load values to vary.

CARE & MAINTENANCE for BRASS, BRONZE & COPPER HANDRAILS

PLEASE NOTE: These handrails & components have a spray lacquer coating. To clean and maintain this lacquer coating: gently clean with a soft cloth, dampened with non-abrasive soap and water.

Brass or Bronze is a HIGH MAINTENANCE FINISH. Yellow metals will all naturally oxidize / tarnish with time and use. As the lacquer coating applied to your handrail(s) will wear, please note the following:

- 1. The original lacquer coating can be removed with standard xylene or lacquer thinner (available at most hardware stores follow all related safety precautions)
- 2. Normal maintenance (polishing / buffing / Scotch-Brite satin finishing) procedures for Brass or Bronze will result in maintaining the #4 (brushed) or #8 (polished) finish.
- 3. Continue hand maintenance to control oxidtation as well as normal wear and tear using Scotch-Brite pads, Brasso, Miracle Shine, or other commercial metal polish. THIS LACQUER COATING IS NOT WARRANTIED.